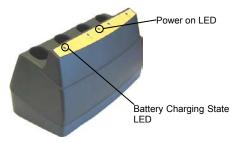


MC-8000 MULTI-SLOT BATTERY CHARGER

The MC-8000 is a Multi-Slot Battery Charger with 4 slots. It allows you to charge the PowerScan® M8300 battery packs.



TECHNICAL FEATURES

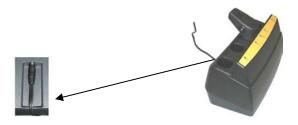
ELECTRICAL		PHYSICAL	
Power supply	10-30 VDC	Dimensions	205 x 97 x 112 mm
Max consumption	max 35 W		(8.07 x 3.81 x 4.4 in)
Charge time	2150 mAh Li-lon battery: max. 4 hours	Weight	460 g
ENVIRONMENTAL		LEDs	Yellow LED (power on)
Working temperature	0° to +40 °C		Red/Green LED (charging state)
	+32° to +104 °F		
Storage temperature	-20° to +70 °C		
	-4° to +158 °F		
Humidity	90% non-condensing		

ACCESSORIES

FPS18 Universal Power Supply.

CONNECTIONS

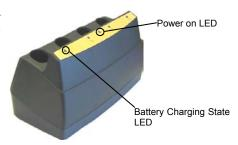
Plug the power supply into the connector positioned on the MC-8000 base. Then plug the power supply into a socket.





MULTI-SLOT BATTERY CHARGER MC-8000

The MC-8000 is a Multi-Slot Battery Charger with 4 slots. It allows you to charge the PowerScan® M8300 battery packs.



TECHNICAL FEATURES

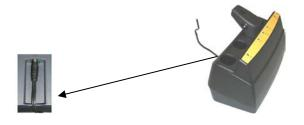
ELECTRICAL		PHYSICAL	
Power supply	10-30 VDC	Dimensions	205 x 97 x 112 mm
Max consumption	max 35 W		(8.07 x 3.81 x 4.4 in)
Charge time	2150 mAh Li-lon battery: max. 4 hours	Weight	460 g
ENVIRONMENTAL		LEDs	Yellow LED (power on)
Working temperature	0° to +40 °C		Red/Green LED (charging state)
	+32° to +104 °F		
Storage temperature	-20° to +70 °C	1	
	-4° to +158 °F		
Humidity	90% non-condensing		

ACCESSORIES

FPS18 Universal Power Supply.

CONNECTIONS

Plug the power supply into the connector positioned on the MC-8000 base. Then plug the power supply into a socket.



820002090 (Rev. A) 820002090 (Rev. A)

USING MC-8000

Charge Function

Correctly insert the battery pack into one of the free slots; charging starts automatically.



□ Battery Charging State LED Description

LED State	Charging State
Off	Empty slot
Red	Charging
Green	End of charge
Orange blinking	Battery failure - replace battery
Red/Green Alternatively blinking	Charging Error - see Ref. Manual

The charge takes place slowly if the temperature rises above 30 °C or if the battery is extremely low.



Not all types of battery failures can be signaled by the battery charger.

FCC COMPLIANCE

Modifications or changes to this equipment without the expressed written approval of Datalogic could void the authority to use this equipment.

This device complies with PART 15 of the FCC Rules. Operation is subject to the following two conditions: (1)This device may not cause harmful interference, and (2) this device must accept any interference received, including interference which may cause undesired operation.

This equipment has been tested and found to comply with the limits for a Class A digital device, pursuant to part 15 of the FCC Rules. These limits are designed to provide reasonable protection against harmful interference when the equipment is operated in a commercial environment. This equipment generates, uses, and can radiate radio frequency energy and, if not installed and used in accordance with the instruction manual, may cause harmful interference to radio communications. Operation of this equipment in a residential area is likely to cause harmful interference in which case the user will be required to correct the interference at his own expense.

POWER SUPPLY

This device is intended to be supplied by a UL Listed/CSA Certified Power Unit marked "Class 2" or LPS power source rated 10 - 30 V DC, minimum 35 W, which supplies power directly to the device.

WEEE COMPLIANCE



For information about the disposal of Waste Electrical and Electronic Equipment (WEEE), please refer to the website at www.scanning.datalogic.com.

USING MC-8000

□ Charge Function

Correctly insert the battery pack into one of the free slots; charging starts automatically.



□ Battery Charging State LED Description

LED State	Charging State
Off	Empty slot
Red	Charging
Green	End of charge
Orange blinking	Battery failure - replace battery
Red/Green Alternatively blinking	Charging Error - see Ref Manual

The charge takes place slowly if the temperature rises above 30 °C or if the battery is extremely low.



Not all types of battery failures can be signaled by the battery charger.

NOTE

FCC COMPLIANCE

Modifications or changes to this equipment without the expressed written approval of Datalogic could void the authority to use this equipment.

This device complies with PART 15 of the FCC Rules. Operation is subject to the following two conditions: (1)This device may not cause harmful interference, and (2) this device must accept any interference received, including interference which may cause undesired operation.

This equipment has been tested and found to comply with the limits for a Class A digital device, pursuant to part 15 of the FCC Rules. These limits are designed to provide reasonable protection against harmful interference when the equipment is operated in a commercial environment. This equipment generates, uses, and can radiate radio frequency energy and, if not installed and used in accordance with the instruction manual, may cause harmful interference to radio communications. Operation of this equipment in a residential area is likely to cause harmful interference in which case the user will be required to correct the interference at his own expense.

POWER SUPPLY

This device is intended to be supplied by a UL Listed/CSA Certified Power Unit marked "Class 2" or LPS power source rated 10 - 30 V DC, minimum 35 W, which supplies power directly to the device.

WEEE COMPLIANCE



For information about the disposal of Waste Electrical and Electronic Equipment (WEEE), please refer to the website at www.scanning.datalogic.com.